

HEXFRED ULTRAFAST, SOFT RECOVERY DIODE

Features

- Reduced RFI and EMI
- Reduced Snubbing
- Extensive Characterization of Recovery Parameters
- Hermetically Sealed
- Ceramic Eyelets

Description

These Ultrafast, soft recovery diodes are optimized to reduce losses and EMI/RFI in high frequency power conditioning systems. An extensive characterization of the recovery behavior for different values of current, temperature and di/dt simplifies the calculations of losses in the operating conditions. The softness of the recovery eliminates the need for a snubber in most applications. These devices are ideally suited for power converters, motors drives and other applications where switching losses are significant portion of the total losses.

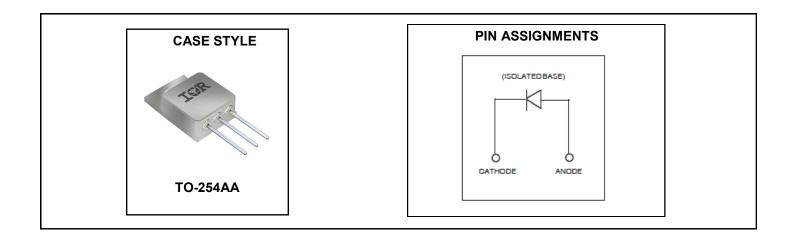
Absolute Maximum Ratings

Characteristics	Characteristics	Max.	Units
V _R	D.C. Reverse Voltage	1200	V
I _F @ T _C = 100°C	Continuous Forward Current ①	11	А
I _{FSM} @ T _C = 25°C	Single Pulse Forward Current ②	150	А
P _D @ T _C = 25°C	Maximum Power Dissipation	83	W
T _J , T _{STG}	Operating Junction and Storage Temperature Range	-55 to 150	°C

Notes:

① D.C. = 50% rectangle wave

2 1/2 sine wave, 60Hz, Pulse Width = 8.33ms



HFA35HB120

 V_R = 1200V V_F = 3.1V Q_{rr} = 510nC $di_{(rec)M}/dt$ = 350A/µs



	Parameter	Min.	Тур.	Max.	Units	Test Conditions
V_{BR}	Cathode Anode Breakdown Voltage	1200			V	Ι _R = 100μΑ
V _{FM}	Max. Forward Voltage See Fig. 1			2.6		I _F = 11A, T _J = -55°C
				3.1	V	I _F = 11A, T _J = 25°C
				4.0		I _F = 22A, T _J = 25°C
				2.7		I _F = 11A, T _J = 125°C
I _{RM}	Max. Reverse Leakage Current			10	μA	$V_R = V_R$ Rated
	See Fig. 2			1.0	mA	V _R = 960V T _J = 125°C
Ст	Junction Capacitance, See Fig. 3		28	42	pF	V _R = 200V
Ls	Series Inductance		6.7		nH	Measured from anode lead to cathode lead, 6mm (0.025 in) from package

Electrical Characteristics @ T_J = 25°C (unless otherwise specified)

Dynamic Recovery Characteristics @ $T_J = 25^{\circ}C$ (unless otherwise specified)

	Parameter	Min.	Тур.	Max.	Units	Test Conditions		
t _{rr1}	Reverse Recovery Time		80	120	20	T _J = 25°C	I _F = 11A	
t _{rr2}	See Fig. 5		130	195	ns	T _J = 125°C		
I _{RRM1}	Peak Recovery Current		7.25	10.9	А	T _J = 25°C	V _R = 200V	
I _{RRM2}	See Fig. 6		10.2	15.3		T _J = 125°C	v R - 200 v	
Q _{rr1}	Reverse Recovery Charge		340	510	nC	T _J = 25°C	di _f /dt = 200A/µs	
Q _{rr2}	See Fig. 7		825	1240	iic	T _J = 125°C	ui _f /ui – 200A/µs	
di _{(rec)M} /dt1	Peak Rate of Fall of Recovery Current		230	350	A /	T _J = 25°C		
di _{(rec)M} /dt1	During tb - See Fig. 8		160	240	A/µs	T _J = 125°C		

Thermal - Mechanical Characteristics

	Parameter	Тур.	Max.	Units
$R_{\theta JC}$	Junction-to-Case, Single Leg Conducting		1.5	°C/W
Wt	Weight	9.3		g

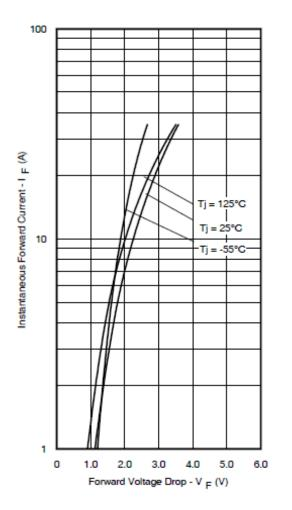


Fig. 1 Typical Forward Voltage Drop Vs. Instantaneous Forward Current

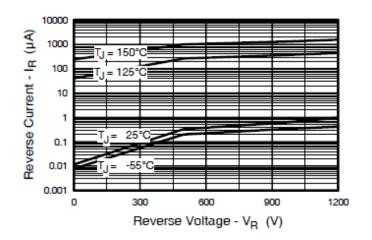


Fig. 2 Typical Values of Reverse Current Vs. Reverse Voltage

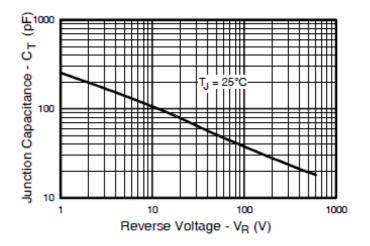


Fig. 3 Typical Junction Capacitance Vs. Reverse Voltage

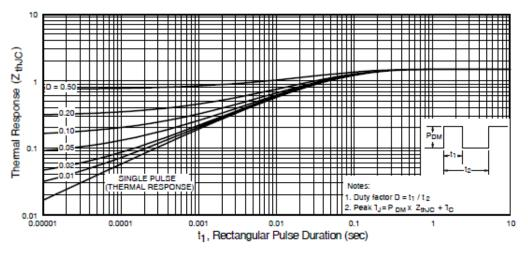


Fig. 4 Maximum Thermal Impedance Z_{thJC} Characteristics



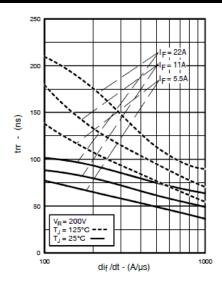


Fig. 5 Typical Reverse Recovery Vs di_f/dt

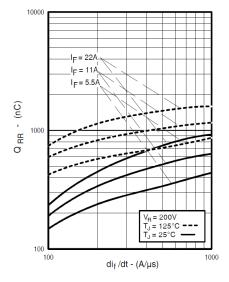


Fig. 7 Typical Stored Charge Vs di_f/dt

dif/dt ADJUST

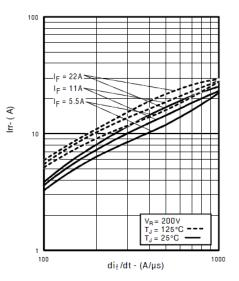


Fig. 6 Typical Recovery Current Vs di_f/dt

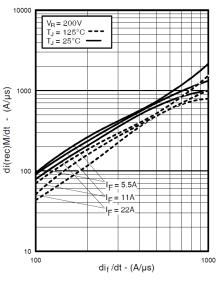
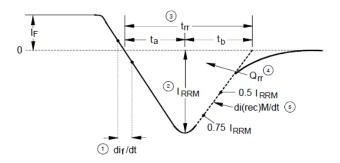
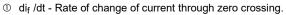


Fig. 8 Typical di_{(rec)M}/dt Vs di_f/dt





- ② I_{RRM} Peak reverse recovery current.
- (3) t_{rr} Reverse recovery time measured from zero crossing point of negative going I_F to point where a line passing through 0.75I_{RRM} and 0.5I_{RRM} extrapolated to zero current.
- $\circledast~Q_{rr}$ Area under curve defined by t_{rr} and $I_{RRM}\,$ $Q_{rr}\,$ = $(t_{rr}\,$ _X $I_{RRM})$ / 2
- di_{(rec)M}/dt Peak rate of change of current during t_b position of t_{rr}.

Fig. 9 Typical Reverse Recovery Parameter Test Cir-

V_R = 200V

L = 70µH

G

0.01 s

D

S

IRFP250

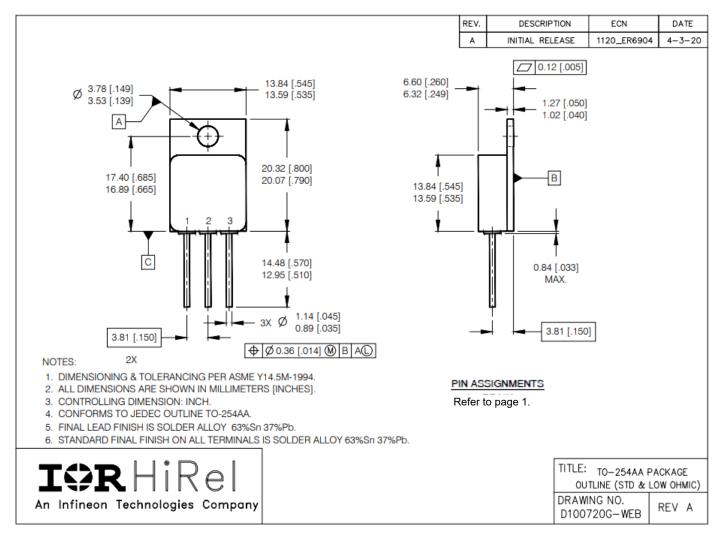
D.U.T.

Fig. 10 Reverse Recovery Waveform and Definitions



Note: For the most updated package outline, please see the website: TO-254AA

Case Outline and Dimensions - Low-Ohmic TO-254AA



BERYLLIA WARNING PER MIL-PRF-19500

Package containing beryllia shall not be ground, sandblasted, machined, or have other operations performed on them which will produce beryllia or beryllium dust. Furthermore, beryllium oxide packages shall not be placed in acids that will produce fumes containing beryllium.



www.infineon.com/irhirel

Infineon Technologies Service Center: USA Tel: +1 (866) 951-9519 and International Tel: +49 89 234 65555 Leominster, Massachusetts 01453, USA Tel: +1 (978) 534-5776 San Jose, California 95134, USA Tel: +1 (408) 434-5000 Data and specifications subject to change without notice.

IMPORTANT NOTICE

The information given in this document shall be in no event regarded as guarantee of conditions or characteristic. The data contained herein is a characterization of the component based on internal standards and is intended to demonstrate and provide guidance for typical part performance. It will require further evaluation, qualification and analysis to determine suitability in the application environment to confirm compliance to your system requirements.

With respect to any example hints or any typical values stated herein and/or any information regarding the application of the product, Infineon Technologies hereby disclaims any and all warranties and liabilities of any kind including without limitation warranties on non- infringement of intellectual property rights and any third party.

In addition, any information given in this document is subject to customer's compliance with its obligations stated in this document and any applicable legal requirements, norms and standards concerning customer's product and any use of the product of Infineon Technologies in customer's applications.

The data contained in this document is exclusively intended for technically trained staff. It is the responsibility of any customer's technical departments to evaluate the suitability of the product for the intended applications and the completeness of the product information given in this document with respect to applications.

For further information on the product, technology, delivery terms and conditions and prices, please contact your local sales representative or go to (<u>www.infineon.com/irhirel</u>).

<u>WARNING</u>

Due to technical requirements products may contain dangerous substances. For information on the types in question, please contact your nearest Infineon Technologies office.